

**Data Sheet** 

# PLUS+1 Expansion Module IOX012-110

### **Mobile Machine Management**

This product is an element of the flexible, powerful and expandable PLUS+1<sup>®</sup> family of mobile machine management products. Expansion modules provide cost-effective additional I/O to mobile machine control systems.

## **Product Highlights**

Expansion modules are associated with a PLUS+1<sup>®</sup> controller. PLUS+1<sup>®</sup> GUIDE (Graphical User Integrated Development Environment) applications running in the controller read inputs from and write outputs to expansion module pins as if the pins are physically located on the controller. Pin properties are configured in the controller's GUIDE application.

PLUS+1<sup>®</sup> compliance eliminates need for the system designer to write CAN transmit and receive messages in both the controller and associated expansion modules.

### **Application Development**

Users configure expansion modules using PLUS+1<sup>®</sup> GUIDE. This Microsoft<sup>®</sup> Windows<sup>®</sup>-based development environment features a user-friendly, field proven, icon-based graphical programming tool, application downloader, and service/ diagnostic tool.

#### **Features**

- 12 pin DEUTSCH DTM connector
- 9 to 36 Vdc power supply, monitored internally
- 1 CAN 2.0B port, the fixed range analog input can be configured as the shield pin
- Power supply for external sensors rated at 5 Vdc to 100 mA and regulated internally
- 3 mounting alternatives: stack, end , or side
- CE compliant

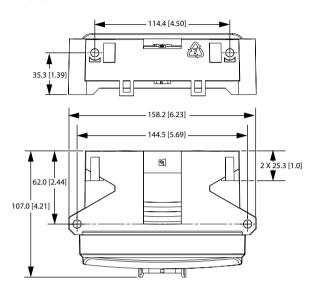
- 2 outputs
  - (2) universal (PWMOUT/DOUT/ PVGOUT) that are user-defined as either: *Digital*: (3 A) configurable as a source or sink; *PWM*: (30 to 4000 Hz) configurable as open or closed loop with current control; *Analog voltage*: open loop PWM at 4000 Hz
  - Any PWMOUT/DOUT/PVGOUT can be used to provide reference power to one PVG valve
- 4 inputs

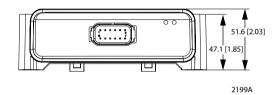
- (3) universal (DIN/AIN/FreqIN/Rheo) that are user-defined as either:
   Analog: with configurable ranges 0 to 5.25 Vdc (with over range protection) or 0 to 36 Vdc; Digital: pull up (5 Vdc) or pull down (0 Vdc); Frequency (timing): 1 Hz to 10 kHz; Resistance: 0 to 10,000 ohms
- (1) fixed range analog (AIN/CAN shield) 0 to 5.25 Vdc or CAN shield pin



# **IOX012-110 Dimensions and Pin Assignments**

mm [in]







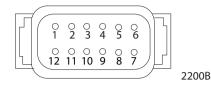
This device is not field serviceable. Opening the device housing will void the warranty.

# **Specifications**

**Product Parameters** 

Supply voltage	9 to 36 Vdc	
Operating temperature (ambient)	-40°C to 70°C [-40°F to 158°F]	
Storage temperature	-40°C to 85°C [-40°F to 185°F]	
Programming temperature	-40°C to 70°C [-40°F to 158°F]	
IP rating (with mating connector	IP 67	
attached)		
EMI/ RFI rating	100 V/m	
Weight	0.34 kg [0.75 lb]	
Vibration	IEC 60068-2-64	
Shock	IEC 60068-2-27 test Ea	
Maximum current, sourcing	8 A	
Maximum current, sinking	8 A	

### 12 Pin Connector



Pin	Controller function
C1-P1	Power ground -
C1-P2	Power ground +
C1-P3	CAN+
C1-P4	CAN -
C1-P5	AIN/CAN shield
C1-P6	5 Vdc sensor power +
C1-P7	Sensor power ground -
C1-P8	DIN/AIN/FreqIN/Rheo
C1-P9	DIN/AIN/FreqIN/Rheo
C1-P10	DIN/AIN/FreqIN/Rheo
C1-P11	PWMOUT/DOUT/PVGOUT
C1-P12	PWMOUT/DOUT/PVGOUT

Use care when wiring mating connector. Above pinouts are for device pins.

# **Ordering Information and Related Products**

Description	Part number	
IOX012-110	11130917	
CG150 CAN/USB Gateway	10104136	
DEUTSCH mating connector	10102025 (16 to	10100944 (20 to 24
bag assembly	20 AWG)	AWG)
PLUS+1 <sup>®</sup> GUIDE single user	10101000	
license		

Danfoss can accept no responsibility for possible errors in catalogues, brochures and other printed material. Danfoss reserves the right to alter its products without notice. This also applies to products already on order provided that such alterations can be made without changes being necessary in specifications already agreed.

All trademarks in this material are property of the respective companies. Danfoss and the Danfoss logotype are trademarks of Danfoss A/S. All rights reserved.

2 | © Danfoss | Aug 2016 Al00000160en-US0303